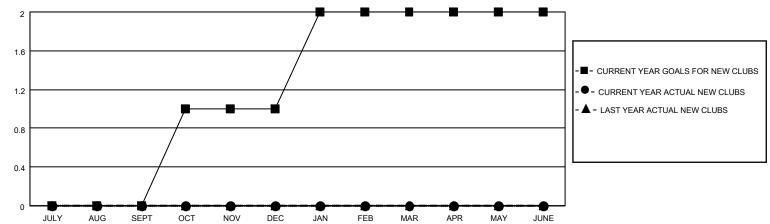
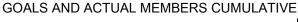
## MONTHLY MEMBERSHIP PROGRESS REPORT

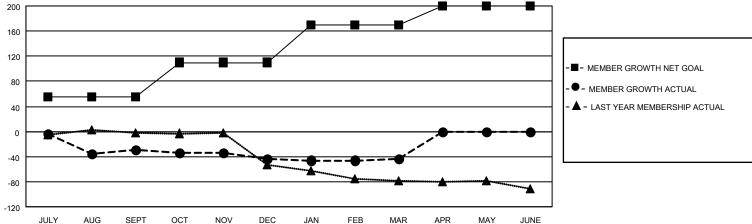
LOCATION ILLINOIS District 1 M Results as of: 3/31/2023

Clubs RESULTS FOR 2022-2023				Members RESULTS FOR 2022-2023			
JULY/AUG/SEPT	0	0	1	JULY/AUG/SEPT	55	26	54
OCT/NOV/DEC	1	0	0	OCT/NOV/DEC	55	18	31
JAN/FEB/MAR	1	0	0	JAN/FEB/MAR	60	18	19
APR/MAY/JUNE	0	0	0	APR/MAY/JUNE	30	0	0

## GOALS AND ACTUAL NEW CLUBS CUMULATIVE







DROPPED CLUBS: 1		25 CLUBS OF 53 ADDED 1 OR MORE NEW MEMBERS	GENDER DISTRIBUTION		
		WORE NEW WEINBERS	MALE FEMALE	1,008 (79.81%) 255 (20.19%)	
DROPPED MEMBERS			NON BINARY PREFER NOT TO ANSWER	0 (0.00%) 0 (0.00%)	
DECEASED	18		THE EIGHT TO ANOWER	0 (0.0070)	
CLUB CANCELLED	0	CLICK HERE FOR CUMULATIVE	TOTAL FAMILY UNIT MEMBERS	; 129	
OTHER	86	MEMBERSHIP DATA			
TOTAL	104		FAMILY MEMBERS PAYING HAI	LF DUES 66	